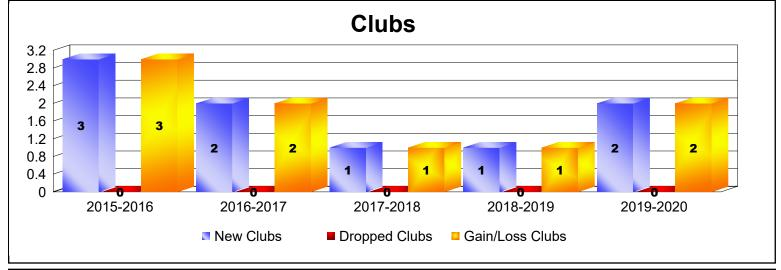
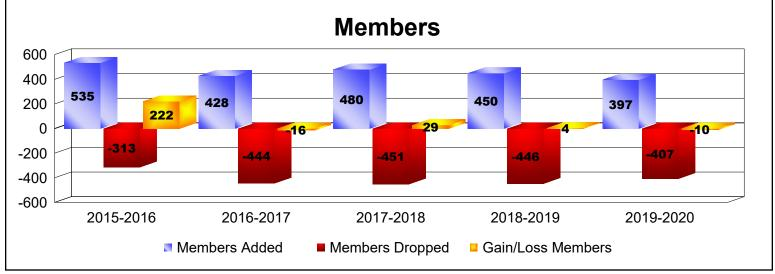
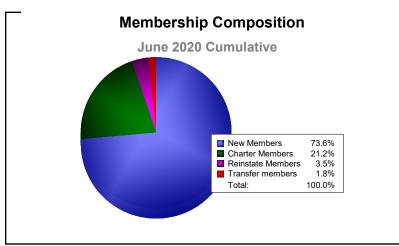
District 300 F

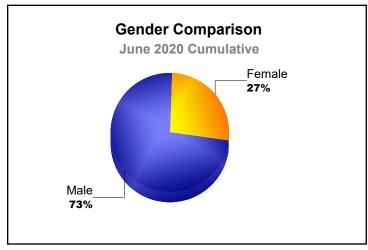
As of June 2020 Cumulative

Year	New Clubs	Dropped Clubs	Gain/ Loss Clubs	New Members	Charter Members	Reinstate Members	Transfer Members	Total Member Added	Total Members Dropped	Gain/ Loss Members
2015-2016	3	0	3	411	93	26	5	535	-313	222
2016-2017	2	0	2	343	62	20	3	428	-444	-16
2017-2018	1	0	1	403	41	28	8	480	-451	29
2018-2019	1	0	1	371	49	19	11	450	-446	4
2019-2020	2	0	2	292	84	14	7	397	-407	-10
Average	2	0	2	364	66	21	7	458	-412	46









MBR0065 Page 1 of 1 7/7/2020 3:42:50AM